

LITHIUM ION BATTERY SAFETY TESTING REPORT

	MERITS HEALTH PRODUCTS CO., LTD.				
	No. 18, Jingke Rd., Wenshan Vil., Nantun Dist., Taichung City 40852, Taiwan				
Applicant:	(R.O.C.)				
	Tel: +886-4-2359-4985 ext.154 / +886-955-830-307;				
	E-mail: sky@merits.com.tw ; Website: www.meritshealth.com				
	Top Best Energy Storage Corp.				
Manufacturer:	8F., No. 237, Sec. 1, Datong Rd., Xizhi Dist., New Taipei City 221, Taiwan				
	(R.O.C.)				
Product:	Rechargeable Li-ion Battery Pack				
Model:	ME0704B				
Rating:	24 Vdc, 11.5 Ah, 276 Wh				
	UNITED NATIONS "Recommendations on the TRANSPORT OF				
Test method & Criterion	DANGEROUS GOODS" Manual of Tests and Criteria ST/SG/AC.10/11/Rev.7				
Appearance	Plastic Shell				
Varification locuing Office	AnTek Certification Inc.				
Verification Issuing Office	7F, No.351, Yangguang St. Taipei, 11491 Taiwan				
Name	Tel: +886-2-8752-3779; Website: www.atclab.com.tw;				
Name	E-mail: atc@atclab.com.tw				
Date Received	Mar. 16, 2022				
Test Performed Date:	Mar. 18, 2022 – Apr. 26, 2022				
Conclusion:	The sample has passed the test items of UN 38.3				
Date of Issued:	May. 12, 2022				
Comment:	Internal cell source: HENGDIAN / INR18650-29E				
Prepared by:	Approved by:				
am	leno Mick W/				

Ann Kuo **Project handler**

OD-XB-002 Ed. 5.0

WICK WV Nick Wu **Technical reviewer**

1 of 14

Report No: TW2203091-001

AnTek Certification Inc 7F., No. 351, Yangguang St., Neihu Dist., Taipei City, Taiwan



TEST ITEMS

No.	Name of Test Items	Conclusion	Remark		
T1.	Altitude Simulation	Passed			
T2.	Thermal Test		Passed		
Т3.	Vibration		Passed		
T4.	Shock	Passed			
T5.	External Short Circuit	Passed			
Т6.	Impact		N/A		
10.	Crush		N/A		
T7.	Overcharge		Passed		
Т8.	Forced Discharge		N/A		
Test Er	nvironment Condition	Ambient Temperature: 21.9°C ~24.5°C Ambient Humidity: 49% ~ 57%			
General remarks The report relates only to the object tested and uncertainty of measurement will not be evaluated.					

This report shall not be reproduced, except in full, without the written approval of the Issuing testing laboratory.

AnTek Certification Inc 7F., No. 351, Yangguang St., Neihu Dist., Taipei City, Taiwan



SAMPLES FOR TYPE TESTS:

Test Number	Cell / Battery Type	Test Samples			
	Primary Cells	Ten cells in undischarged states			
		Ten cells in fully discharged states			
	Primary Batteries (Small	Four batteries in undischarged states			
	Туре)	Four batteries in fully discharged states			
	Primary Batteries (Large	Four batteries in undischarged states			
	Туре)	Four batteries in fully discharged states			
T1 ~ T5	Rechargeable Cells	Five cells at first cycle, in fully charged states			
11~15		Five cells after 25 cycles ending in fully charged states			
	Single Cell type Battery	Five cells at first cycle, in fully charged states			
		Five cells after 25 cycles ending in fully charged states			
	Rechargeable Batteries	Four batteries at first cycle, in fully charged states			
	(Small Type)	Four batteries after 25 cycles ending in fully charged states			
	Rechargeable Batteries	Two batteries at first cycle, in fully charged states			
	(Large Type)	Two batteries after 25 cycles ending in fully charged states			
	Primary cells	Five cells in undischarged states			
		Five cells in fully discharged states			
	Component cells of	Five cells in undischarged states			
	primary batteries	Five cells in fully discharged states			
Т6	Rechargeable cells	Five cells at first cycle at 50% of the design rated capacity			
10		Five cells after 25 cycles ending at 50% of the design rated			
		capacity			
	Component cells of	Five cells at first cycle at 50% of the design rated capacity			
	rechargeable batteries	Five cells after 25 cycles ending at 50% of the design rated			
		capacity			
	Rechargeable Batteries	Four batteries at first cycle, in fully charged states			
Т7	(Small Type)	Four batteries after 25 cycles ending in fully charged states			
17	Rechargeable Batteries	Two batteries at first cycle, in fully charged states			
	(Large Type)	Two batteries after 25 cycles ending in fully charged states			
	Primary cells	Ten cells in fully discharged states			
	Primary component cells	Ten cells in fully discharged states			
Т8	Rechargeable cells	Ten cells, at first cycle in fully discharged states			
10		Ten cells after 25 cycles ending in fully discharged states			
	Rechargeable component	Ten cells, at first cycle in fully discharged states			
	cells	Ten cells after 25 cycles ending in fully discharged states			

Report No : TW2203091-001

OD-XB-002 Ed. 5.0



Test cells and batteries shall be stored at a pressure of 11.6 kPa or less for at least six hours at ambient temperature (20 ± 5 °C).

Requirement:

Cells and batteries meet this requirement if there is no leakage, no venting, no disassembly, no rupture and no fire and if the open circuit voltage of each test cell or battery after testing is not less than 90% of its voltage immediately prior to this procedure. The requirement relating to voltage is not applicable to test cells and batteries at fully discharged states.

Results:

		Befor	e Test	After	Test			
Sample No	Sample State	Mass (g)	Open- Circuit Voltage (V)	Mass (g)	Open- Circuit Voltage (V)	Mass Loss (%)	Residual Voltage (%)	Phenomenon
01	А	1678.3	29.19	1678.3	29.19	0.00	100.00	0
02	А	1669.2	29.19	1669.2	29.18	0.00	99.97	0
03	А	1676.0	29.19	1676.0	29.19	0.00	100.00	0
04	А	1671.2	29.20	1671.2	29.20	0.00	100.00	0
05	В	1661.1	29.14	1661.1	29.14	0.00	100.00	0
06	В	1663.7	29.14	1663.7	29.14	0.00	100.00	0
07	В	1665.9	29.15	1665.9	29.14	0.00	99.97	0
08	В	1662.4	29.15	1662.4	29.14	0.00	99.97	0

Sample state:

A – Battery at first cycle, in fully charged states.

B – Battery after 25 cycles ending in fully charged states.

Phenomenon:

L – Leakage; V – Venting; D – Disassembly; R – Rupture; F – Fire.

O - No leakage, no venting, no disassembly, no rupture and no fire.



Test cells and batteries are to be stored for at least six hours at a test temperature equal to 72 ± 2 °C, followed by storage for at least six hours at a test temperature equal to - 40 ± 2 °C. The maximum time interval between test temperature extremes is 30 minutes. This procedure is to be repeated until 10 total cycles are complete, after which all test cells and batteries are to be stored for 24 hours at ambient temperature (20 ± 5 °C). For large cells and batteries the duration of exposure to the test temperature extremes should be at least 12 hours.

Requirement:

Cells and batteries meet this requirement if there is no leakage, no venting, no disassembly, no rupture and no fire and if the open circuit voltage of each test cell or battery after testing is not less than 90% of its voltage immediately prior to this procedure. The requirement relating to voltage is not applicable to test cells and batteries at fully discharged states.

		Befor	e Test	After	Test				
Sample No	Sample State	Mass (g)	Open- Circuit Voltage (V)	Mass (g)	Open- Circuit Voltage (V)	Mass Loss (%)	Residual Voltage (%)	Phenomenon	
01	А	1678.3	29.19	1678.3	28.83	0.00	98.77	0	
02	А	1669.2	29.18	1669.2	28.83	0.00	98.80	0	
03	А	1676.0	29.19	1676.0	28.83	0.00	98.77	0	
04	А	1671.2	29.20	1671.1	28.83	0.01	98.73	0	
05	В	1661.1	29.14	1661.1	28.85	0.00	99.00	0	
06	В	1663.7	29.14	1663.7	28.85	0.00	99.00	0	
07	В	1665.9	29.14	1665.9	28.84	0.00	98.97	0	
08	В	1662.4	29.14	1662.4	28.84	0.00	98.97	0	
Sample s	Sample state:								

Results:

A – Battery at first cycle, in fully charged states.

B – Battery after 25 cycles ending in fully charged states.

Phenomenon:

L – Leakage; V – Venting; D – Disassembly; R – Rupture; F – Fire.

O - No leakage, no venting, no disassembly, no rupture and no fire.



Cells and batteries are firmly secured to the platform of the vibration machine without distorting the cells in such a manner as to faithfully transmit the vibration. The vibration shall be a sinusoidal waveform with a logarithmic sweep between 7 Hz and 200 Hz and back to 7 Hz traversed in 15 minutes. This cycle shall be repeated 12 times for a total of 3 hours for each of three mutually perpendicular mounting positions of the cell. One of the directions of vibration must be perpendicular to the terminal face.

The logarithmic frequency sweep shall differ for cells and batteries with a gross mass of not more than 12 kg (cells and small batteries), and for batteries with a gross mass of more than 12 kg (large batteries).

For cells and small batteries: from 7 Hz a peak acceleration of 1 gn is maintained until 18 Hz is reached. The amplitude is then maintained at 0.8 mm (1.6 mm total excursion) and the frequency increased until a peak acceleration of 8 gn occurs (approximately 50 Hz). A peak acceleration of 8 gn is then maintained until the frequency is increased to 200 Hz.

For large batteries: from 7 Hz to a peak acceleration of 1 gn is maintained until 18 Hz is reached. The amplitude is then maintained at 0.8 mm (1.6 mm total excursion) and the frequency increased until a peak acceleration of 2 gn occurs (approximately 25 Hz). A peak acceleration of 2 gn is then maintained until the frequency is increased to 200 Hz.

Requirement:

Cells and batteries meet this requirement if there is no leakage, no venting, no disassembly, no rupture and no fire during the test and after the test and if the open circuit voltage of each test cell or battery directly after testing in its third perpendicular mounting position is not less than 90% of its voltage immediately prior to this procedure. The requirement relating to voltage is not applicable to test cells and batteries at fully discharged states.

		Befor	e Test	After	Test			
Sample No	Sample State	Mass (g)	Open- Circuit Voltage (V)	Mass (g)	Open- Circuit Voltage (V)	Mass Loss (%)	Residual Voltage (%)	Phenomenon
01	А	1678.3	28.83	1678.3	28.83	0.00	100.00	0
02	А	1669.2	28.83	1669.2	28.82	0.00	99.97	0
03	А	1676.0	28.83	1676.0	28.82	0.00	99.97	0
04	А	1671.1	28.83	1671.1	28.83	0.00	100.00	0

Results:



		Before	e Test	After	Test			
Sample No	Sample State	Mass (g)	Open- Circuit Voltage (V)	Mass (g)	Open- Circuit Voltage (V)	Mass Loss (%)	Residual Voltage (%)	Phenomenon
05	В	1661.1	28.85	1661.1	28.84	0.00	99.97	0
06	В	1663.7	28.85	1663.7	28.85	0.00	100.00	0
07	В	1665.9	28.84	1665.9	28.84	0.00	100.00	0
08	В	1662.4	28.84	1662.4	28.83	0.00	99.97	0
Sample s	Sample state:							

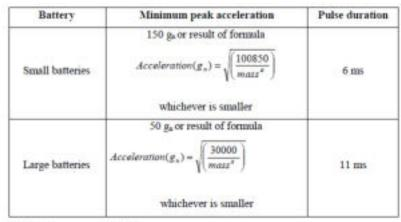
A – Battery at first cycle, in fully charged states. B – Battery after 25 cycles ending in fully charged states. Phenomenon: L – Leakage; V – Venting; D – Disassembly; R – Rupture; F – Fire. O - No leakage, no venting, no disassembly, no rupture and no fire.



Test cells and batteries shall be secured to the testing machine by means of a rigid mount which will support all mounting surfaces of each test battery.

Each cell shall be subjected to a half-sine shock of peak acceleration of 150 gn and pulse duration of 6 milliseconds. Alternatively, large cells may be subjected to a half-sine shock of peak acceleration of 50 gn and pulse duration of 11 milliseconds.

Each battery shall be subjected to a half-sine shock of peak acceleration depending on the mass of the battery. The pulse duration shall be 6 milliseconds for small batteries and 11 milliseconds for large batteries. The formulas below are provided to calculate the appropriate minimum peak accelerations.



^a Mass is expressed in kilograms.

The relationship between minimum peak acceleration and mass is illustrated in Figure 38.3.4.1 for small batteries and Figure 38.3.4.2 for large batteries.

Each cell or battery shall be subjected to three shocks in the positive direction and to three shocks in the negative direction in each of three mutually perpendicular mounting positions of the cell or battery for a total of 18 shocks.

Requirement:

Cells and batteries meet this requirement if there is no leakage, no venting, no disassembly, no rupture and no fire and if the open circuit voltage of each test cell or battery after testing is not less than 90% of its voltage immediately prior to this procedure. The requirement relating to voltage is not applicable to test cells and batteries at fully discharged states.



Results:

		Befor	e Test	After	Test			
Sample No	Sample State	Mass (g)	Open- Circuit Voltage (V)	Mass (g)	Open- Circuit Voltage (V)	Mass Loss (%)	Residual Voltage (%)	Phenomenon
01	А	1678.3	28.83	1678.3	28.83	0.00	100.00	0
02	А	1669.2	28.82	1669.2	28.81	0.00	99.97	0
03	А	1676.0	28.82	1676.0	28.82	0.00	100.00	0
04	А	1671.1	28.83	1671.1	28.83	0.00	100.00	0
05	В	1661.1	28.84	1661.1	28.84	0.00	100.00	0
06	В	1663.7	28.85	1663.7	28.83	0.00	99.93	0
07	В	1665.9	28.84	1665.9	28.84	0.00	100.00	0
08	В	1662.4	28.83	1662.4	28.81	0.00	99.93	0
Sample state:								

Sample state:
A – Battery at first cycle, in fully charged states.
B – Battery after 25 cycles ending in fully charged states.
Phenomenon:
L – Leakage; V – Venting; D – Disassembly; R – Rupture; F – Fire.
O - No leakage, no venting, no disassembly, no rupture and no fire.



The cell or battery to be tested shall be heated for a period of time necessary to reach a homogeneous stabilized temperature of 57 ± 4 °C, measured on the external case. This period of time depends on the size and design of the cell or battery and should be assessed and documented. If this assessment is not feasible, the exposure time shall be at least 6 hours for small cells and small batteries, and 12 hours for large cells and large batteries. Then the cell or battery at 57 ± 4 °C shall be subjected to one short circuit condition with a total external resistance of less than 0.1 ohm.

This short circuit condition is continued for at least one hour after the cell or battery external case temperature has returned to 57 ± 4 °C, or in the case of the large batteries, has decreased by half of the maximum temperature increase observed during the test and remains below that value.

The short circuit and cooling down phases shall be conducted at least at ambient temperature.

Requirement:

CelnIs and batteries meet this requiremet if their external temperature does not exceed 170 °C and there is no disassembly, no rupture and no fire during the test and within six hours after the test.

Sample No	Sample State	External Highest Temperature (°C)	Initial Voltage(V)	External resistance(mΩ)	Phenomenon
01	А	57.7	28.83	81.69	0
02	А	57.7	28.81	87.51	0
03	А	57.5	28.82	88.43	0
04	А	57.6	28.83	88.76	0
05	В	57.5	28.84	82.15	0
06	В	57.4	28.83	91.62	0
07	В	57.6	28.84	79.54	0
08	В	57.8	28.81	86.51	0

Results:

Sample state:

A – Battery at first cycle, in fully charged states.

B – Battery after 25 cycles ending in fully charged states.

Phenomenon:

L – Leakage; V – Venting; D – Disassembly; R – Rupture; F – Fire.

O - No leakage, no venting, no disassembly, no rupture and no fire.



The charge current shall be twice the manufacturer's recommended maximum continuous charge current. The minimum voltage of the test shall be as follows:

- (a) when the manufacturer's recommended charge voltage is not more than 18V, the minimum voltage of the test shall be the lesser of two times the maximum charge voltage of the battery or 22V.
- (b) when the manufacturer's recommended charge voltage is more than 18V, the minimum voltage of the test shall be 1.2 times the maximum charge voltage.

Tests are to be conducted at ambient temperature. The duration of the test shall be 24 hours.

Requirement

Rechargeable batteries meet this requirement if there is no disassembly and no fire during the test and within seven days after the test.

Sample	Ocumple Oferia	Durin	Dhanamanan				
No	Sample State	Charge Current	Charge Voltage	Phenomenon			
01	A	10 A	35.28 V	0			
02	A	10 A	35.28 V	0			
03	A	10 A	35.28 V	0			
04	A	10 A	35.28 V	0			
05	В	10 A	35.28 V	0			
06	В	10 A	35.28 V	0			
07	В	10 A	35.28 V	0			
08	В	10 A	35.28 V	0			
Sample state: A – Battery at first cycle, in fully charged states. B – Battery after 25 cycles ending in fully charged states.							

Results:

Phenomenon:

 \overline{D} – Disassembly; F – Fire; O - No disassembly and no fire.



Photographs

<Fig. #1>



<Fig. #2>






Photographs

<Fig. #3>




<Fig. #4>





Photographs

<Fig. #5>



<Fig. #6> Label Drawing

Li-ion Battery Pack
 Model No : ME0704B
 Nominal voltage: 24V (276Wh)
 Nominal capacity: 11.5Ah
 Made in Taiwan